

1,000 Pieces Jigsaw Puzzle (Vincent van Gogh Irises; 70cm x 50 cm, 27.5" x 19.5")


Focusing characterization is hard to define on this jigsaw puzzle because of no texts/lines and its ambiguous coloring. Upper to lower paint brush touch by Gogh may be one of the clues.

Kinds of pieces





Rotation Angles



Piece placement alignment

As photo below, piece rotation are limited to only four angles (0°, 90°, 180°, and 270°). This is the most influential clue. If various piece angle rotation is allowed, I had to give up at the initial stage.



Pieces on square mesh of X-Y orthogonal coordinate system

History



Side pieces placement completed (Most pieces are still placed out of the battle field)



6/4/22 6/7/22





6/14/22 6/24/22





6/29/22 7/1/22





7/3/22 7/5/22



Completed (7/5/22)

Smaller the number of pieces unplaced, faster the placement speed. The shape of the pieces becomes the most efficient clue at the final stage.